

Developed by the comprehensive technology of JUKI, the DP-2100 has been launched.

An excellent new type belt feed mechanism

- Thanks to JUKI's unique right-and-left independent drive system of the top feed belt, right and left feed amounts can be adjusted separately. This prevents the material from slipping out of position, thereby sewing sleeves with a consistent seam allowance.
- The machine comes provided with a mechanism for moving the belt feed and intermediate presser up and down alternately, enabling it to eliminate tucks produced at the sleep cap as well as irregular puckering produced in the neighborhood of the sleeve cap.
- By introducing the belt feed, the machine reduces scratches to the material made by the feed.

New type belt feed mechanism



Alternating vertical movement mechanism

The machine has solved the problems of conventional sleeve-attaching machines.

The introduction of active-tension enables the separate setting of suitable thread tensions for sewing sleeves on a portion-by-portion basis. This prevents an inadequate thread tension at a portion where the shirring amount is large or an excessive thread tension at a portion, specified tension settings can be stored in the memory on a pattern-by-pattern basis and can be reproduced with ease.



Active tension mechanism

Color panel, IP-200C, with upgraded operability

- Since the machine comes with a touch-sensitive operation panel with a color LCD, data required for sewing, such as the shirring amount, needle thread tension and stitch pitch can be entered with ease.
- Data can be saved and transferred by means of SmartMedia. As a result, sewing machines in a factory or in subcontracted factories are able to sew sleeves using the same data.
- The operating screen gives a graphic display of an armhole. The operator can, therefore, easily confirm the portion to be sewn and enter/edit data.

Operation mode selection is enabled

The operation mode of a single machine can be changed over between manual, semi-auto and full-auto according to the ease of use for each operator.

Dry-head sleeve sewing machine

The DP-2100 is the world's first sleeve sewing machine that has adopted the dry-head technology, which does not need oiling. The machine protects the sleeve sewing process, which determines the quality of men's and ladies' garments, from troubles such as oil stains. No need for lubrication facilitates maintenance.

Highly-reliable direct-drive system]

The machine comes with the direct-drive system, in which a compact AC servomotor is directly joined to the main shaft. It offers a quick startup, increased stopping accuracy and excellent responsiveness.

Increased lift of the presser foot

An increase in the lift of the presser foot facilitates placement of the material under the presser foot as well as the removal of a finished portion.





SmartMedia

IP-200C



Stitch length is increased

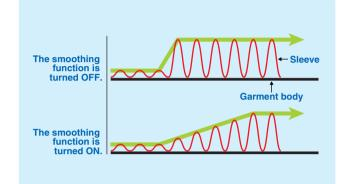
The maximum stitch length has been increased to 6 mm. With this large stitch length, an adequate shirring amount is ensured even when a heavy-weight material is used.

The DP-2100 is able to easily carry out sleeve-sewing processes, which are regarded as the most difficult, promising a higher finished-seam quality.

Many different data input features help the machine perform high-quality sleeve settings quickly and accurately.

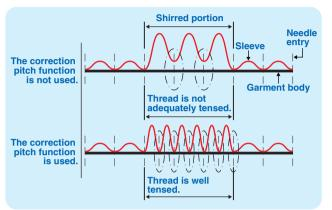
Smoothing function

The machine prevents an abrupt change in the shirring amount at the sewing-step changing point by utilizing a smoothing function. This upgrades the finished quality of the seams.



Correction pitch setting function

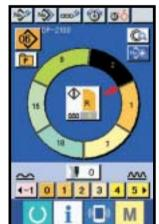
The stitch pitch can be changed on a portion-by-portion basis. Seam grinning can be prevented by decreasing the stitch length at a portion where the shirring amount is large.



The starting position of the shirring program can be changed.

It is possible to change the starting position of the program entered. This enables the armhole display shown on the LCD to bear a close resemblance to the armholes of actual sewing products.





Before change After change



In addition, the machine comes provided with various data inputting features, such as teaching, grading and mirroring for the easy programming of sewing data and for improved operating efficiency.

Teaching function	Total sewing length is stored in the memory when sewing the portion between notch markes. This enables the quick and easy programming of sewing data.
Grading function	When basic data is entered, the data is developed on a size-by-size basis. This helps save the operator from future program entering work
Mirroring function	When a program for sewing either sleeve is entered, a program for sewing the remaining sleeve is automatically created. This helps save the operator from program entering work. It is also possible to incorporate a change made to either sleeve sewing program into the remaining sleeve program by means of the mirroring function.

SPECIFICATIONS

Model name	DP-2100		
Max. sewing speed *1	3,500rpm (feed pitch 1.5~4.0mm)		
Feed system	Intermittent belt feed with the direct-driven stepping motor		
Stitch length (both top and bottom)	1.5~6.0mm		
Needle bar stroke	30.7mm		
Needle	DP×17 #10~#14		
Thread take-up	Link type		
Hook	Horizontal-axis full-rotary non-lubricated hook		
Lift of the presser foot	By hand: 5.5mm, Auto: 10mm		
Amount of the alternating vertical movement of the presser foot and walking foot	Max. 3.5mm		
Adjustment of amount of the alternating vertical movement of the presser foot and walking foot	Adjustment of stopping position in slot		
Bottom and variable top feed stitch adjusting method	Data entry through the operation panel, stepping motor		
Minimum resolution of bottom and variable top feed adjustment	0.1mm		
Number of programs that can be input	99 programs		
Number of steps that can be input (for one program)	30 steps		
Lubrication	No lubrication		
Needle thread tension	Active tension (electric thread tension control system)		
Right and left alternating sewing	Possible		
Automatic reverse feed function	Provided as standard		
Soft-start function	Provided as standard		
Auto-lifter	Provided as standard		
Power requirement / Power consumption	Single-phase 200~240V, 3-phase 200~240V / 560VA		
Total weight	106kg		

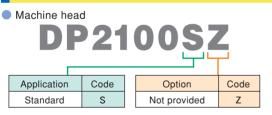
Programming device performance

	Manual				
Operation mode	Semi-auto				
	Full-auto				
	Shirring amount				
Detailed data on steps stored in memory	Needle thread tension				
	Number of stitches				
	Stitch pitch				
Monitoring of shirring amounts and sewing positions					
Teaching function					
Grading function					
Mirroring function					
Program starting position changing					



*1 The maximum sewing speed is limited by the amount of the alternating vertical movement of the walking foot and presser foot and stitch length.

WHEN YOU PLACE ORDERS



Please note when placing orders, that the model name should be written as follows:

Control box							
Power supply		Code	Operation panel	Code			
3-phase	200~240V	E	IP-200C	PC			
Single-phase	200~240V	К					
	200~240V (for CE)	N					

To order, please contact your nearest JUKI distributor.

OPTIONS

Table stand (not provided casters) : JTDP10 Auxiliary table : ST2



JUKI CORPORATION HEAD OFFICE

ent system to prom ergy and

etc and in the pu and sale of the

JUKI CORPORATION INTERNATIONAL SALES H.Q. 8-2-1, KOKURYO-CHO, CHOFU-SHI, TOKYO 182-8655, JAPAN PHONE: (81) 3-3480-2357, 2358 FAX: (81) 3-3430-4909, 4914 http://www.juki.com

* Specifications and appearance are subject to change without prior notice for improvement. * Read the instruction manual before putting the machine into service to ensure safety.

* This catalog is printed on recycle paper.